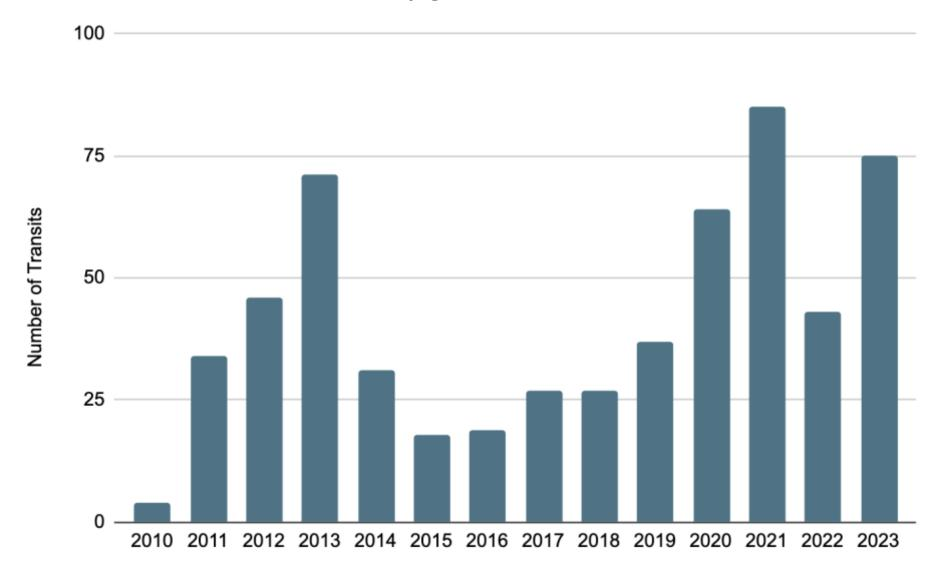




Number of NSR transit voyages between 2010 and 2023



Source: Malte Humpert with data from Center for High North Logistics

https://www.highnorthnews.com/en/china-pushes-northern-sea-route-transit-cargo-new-record



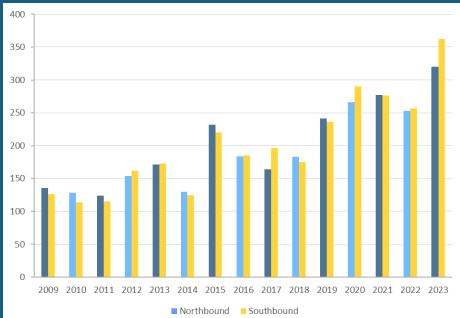


Vicki Beaver NOAA AFSC NMML Permit # 14245 Corey Accardo NOAA/NMFS/AFSC/NMML USFWS Permit No. MA212570 Funded by BOEM IA Contract No.M11PG00033

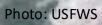




Year	Northbound	Southbound	Total
2010	128	114	242
2011	124	115	239
2012	154	162	316
2013	171	173	344
2014	130	125	255
2015	232	220	452
2016	158	182	340
2017	164	196	360
2018	183	175	358
2019	241	236	477
2020	267	290	557
2021	278	277	555
2022	252	257	509
2023	319	362	681



Source: E. Page, Marine Exchange of Alaska, 1/27/24



What are our options?.... Failing to plan = planning to fail

Renew bi-lateral coast guard spill prevention exercies

Environmental standards for the NSR

Engage China and Non-Arctic States

Could the Bering Strait be a zone of peace /stewardship?